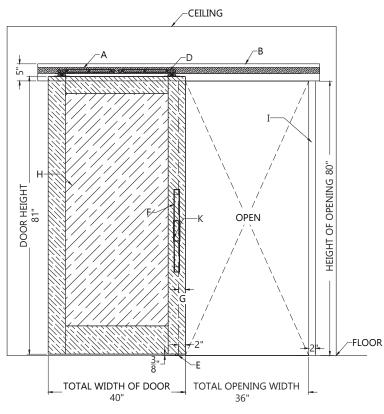


ACCL80SC

Barn Door Hardware

ELEVATION



(not part of ACCL80SC)

OPTIONAL PULL



MODEL AC5324 **DESCRIPTION** Pull **FINISHES**

629 - Polished Stainless 630 - Satin Stainless



MODEL AC4251 **DESCRIPTION** Flush Pull **FINISHES** 629 - Polished Stainless

ACCL80SC

Architectural Concepts

888.248.2724 720.259.5358 info@archconceptsllc.com

18499 Longs Way, Suite 102 Parker, CO 80134

archconceptsllc.com

KEYNOTES:

- A. Track
- B. Valance
- C. Valance Track Clip
- D. Trolley hardware with integrated soft close mechanism
- E. Floor guide
- F. Pull handle AC5324

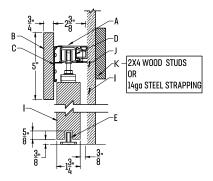
- G. Side of door overlap at open position
- H. Door
- I. Door Trim
- J. Blocking
- K. Flush pull AC4251

630 - Satin Stainless

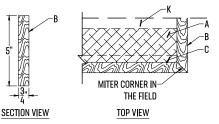
ACCL80SC

Barn Door

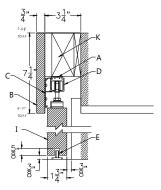
OPTIONS



Model: ACCL80SC Wall mount Description: Top Mounted Trolley Finish: Stainless Steel



aluminum support & valance as well as floor guides and hardware.



Model: ACCL80SC Soffit mount Description: Top Mounted Trolley Finish: Stainless Steel



DESCRIPTION: Sliding barn door system with "Dual Soft Closer", anodized aluminum track with continuous

Handling to be verified by GC or Architectural Concepts. Door to be at least 2" wider than finished opening to properly overlap each side for privacy. Door is either primed MDF or Prefinished wood - TBD by Designer.

Valance is either primed MDF or Prefinished wood - TBD by Designer. Max. door weight is 176 lbs.



Celling installation

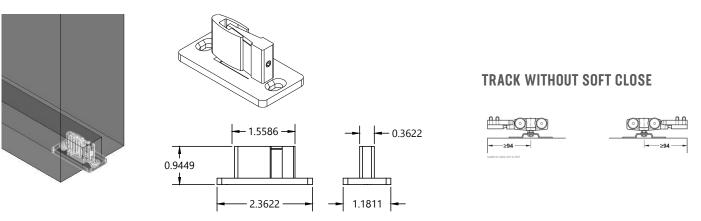
SOFT CLOSE ONE SIDE



SOFT CLOSE BOTH SIDES



FLOOR GUIDE (included with ACCL80SC)



Δ

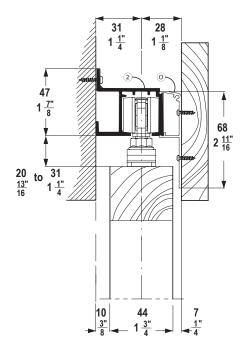
Architectural Concepts

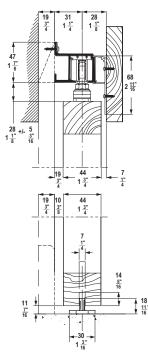
888.248.2724 | 720.259.5358 | info@archconceptsllc.com | 18499 Longs Way, Suite 102 Parker, CO 80134 | archconceptsllc.com

https://www.archconceptsllc.com/products/doors/hardware/sliding-barn-door/

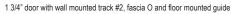
Page 2 of 4

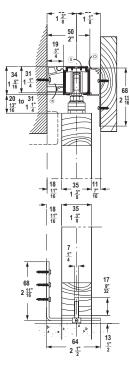


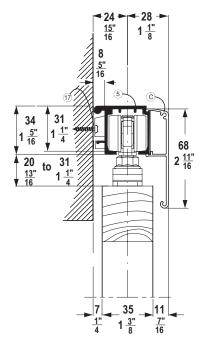




1 3/4" door with wall mounted track #2 and fascia clip O







1 3/8" door with wall mounted track #5, fascia clip C and mounting rail #17



Architectural Concepts

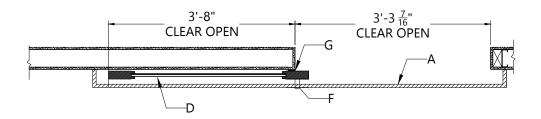
888.248.2724 | 720.259.5358 | info@archconceptsllc.com | 18499 Longs Way, Suite 102 Parker, CO 80134 | archconceptsllc.com

https://www.archconceptsllc.com/products/doors/hardware/sliding-barn-door/

Page 3 of 4

ACCL80SC

Plan View

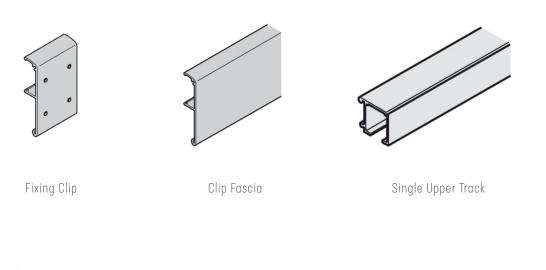


KEYNOTES:

- A. Valance, Profile F
- D. Wood door with 100% opaque laminated glass
- F. Pull handle AC5336
- G. Pull hardware AC4251
- H. Door stop, Profile A
- J. Door STOP Profile B

- K. Privacy trim, Profile C
- R. 3/8" Flat panel on the back in the same mocha firwood plastic laminated
- S. 1/4" painted white glass panel on the bedroom side

Parts





Track Buffer



Trolley and Soft Close



Running Gear





Architectural Concepts

888.248.2724 | 720.259.5358 | info@archconceptsllc.com | 18499 Longs Way, Suite 102 Parker, CO 80134 | archconceptsllc.com

Page 4 of 4