

# AC5000 Series

Barn Door Hardware

### **OPTIONS**









Model: AC5000-B

Description: Face Mounted Trolley

Finish: Stainless Steel

















Model: AC5000-D

Description: Face Mounted Trolley

Finish: Stainless Steel

Model: AC5000-E

Description: Face Mounted Trolley

Finish: Stainless Steel

Model: AC5000-F

Description: Face Mounted Trolley

Finish: Stainless Steel

### **OPTIONAL PULLS** (not part of AC5000)

See Catalog for options at https://www.archconceptsllc.com/products/doors/hardware/pulls/

## Architectural Concepts

AC5000-A

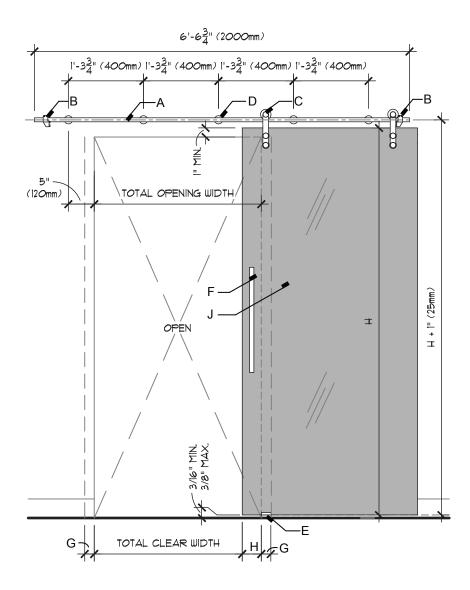
(888) 248 2724 (720) 259 5364 info@archconceptsllc.com

18505 Longs Way Parker, CO 80134

archconceptsllc.com

### AC5000-A

### Barn Door



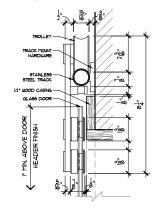
**NOTES:** 

### **KEYNOTES:**

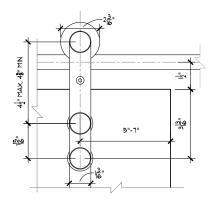
- A. Stainless steel track
- B. Door stop
- C. Trolley hardware
- D. Track mount hardware
- E. Floor guide
- F. Pull handle
- G. 2" side of door overlap at closed position
- H. 4" side of door overlap at open position
- J. Glass door

- 1. All measurements must be field verified by Architectural Concepts or by G.C.
- 2. Please follow care and handling instructions for doors and hardware.
- 3. AC will submit drawings for approval before ordering any material.
- 4. Layout and configuration can be customized to customer 's need.

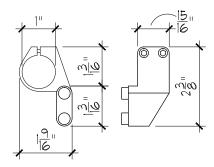
### **ELEVATION**



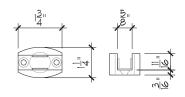
### **HANGER**



### **DOOR STOP**



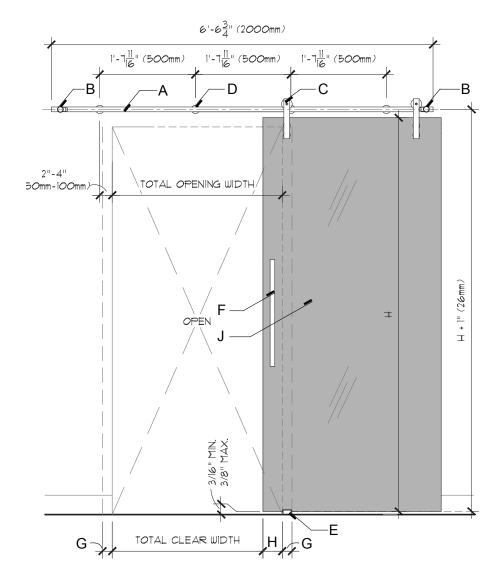
### **FLOOR MOUNT**





### AC5000-B

### Barn Door



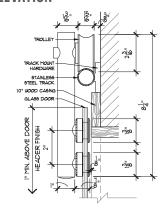
### **KEYNOTES:**

- A. Stainless steel track
- B. Door stop
- C. Trolley hardware
- D. Track mount hardware
- E. Floor guide
- F. Pull handle
- G. 2" side of door overlap at closed position
- H. 4" side of door overlap at open position
- J. Glass door

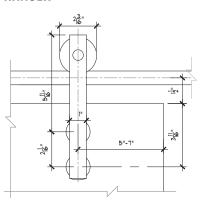
## NOTES:

- 1. All measurements must be field verified by Architectural Concepts or by G.C.
- 2. Please follow care and handling instructions for doors and hardware.
- 3. AC will submit drawings for approval before ordering any material.
- 4. Layout and configuration can be customized to customer 's need.

### **ELEVATION**

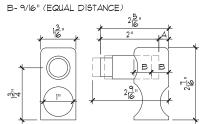


### **HANGER**

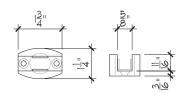


### **DOOR STOP**

A- 5/16" (FULL TIGHTEN POSITION)



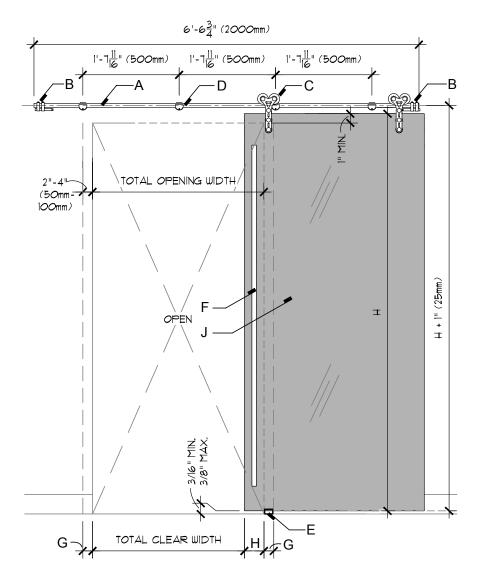
### **FLOOR MOUNT**



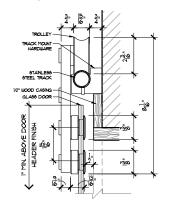


### AC5000-C

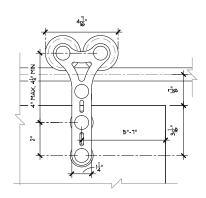
### Barn Door



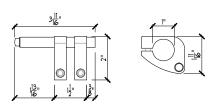
### **ELEVATION**



### **HANGER**



### **DOOR STOP**




### **KEYNOTES:**

- A. Stainless steel track
- B. Door stop
- C. Trolley hardware
- D. Track mount hardware
- E. Floor guide
- F. Pull handle
- G. 2" side of door overlap at closed position
- H. 4" side of door overlap at open position
- J. Glass door

#### NOTES:

- 1. All measurements must be field verified by Architectural Concepts or by G.C.
- 2. Please follow care and handling instructions for doors and hardware.
- 3. AC will submit drawings for approval before ordering any material.
- 4. Layout and configuration can be customized to customer 's need.

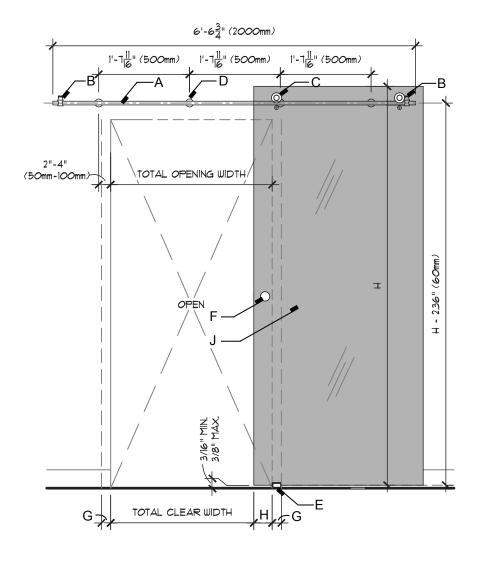
### **FLOOR MOUNT**

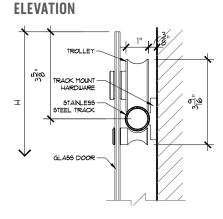




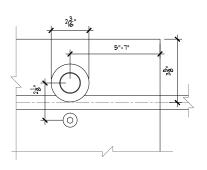
### AC5000-D

### Barn Door

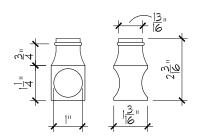




### **HANGER**



### **DOOR STOP**



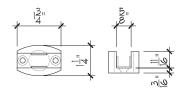
#### **KEYNOTES:**

- A. Stainless steel track
- B. Door stop
- C. Trolley hardware
- D. Track mount hardware
- E. Floor guide
- F. Pull handle
- G. 2" side of door overlap at closed position
- H. 4" side of door overlap at open position
- J. Glass door

#### NOTES:

- 1. All measurements must be field verified by Architectural Concepts or by G.C.
- 2. Please follow care and handling instructions for doors and hardware.
- 3. AC will submit drawings for approval before ordering any material.
- 4. Layout and configuration can be customized to customer 's need.

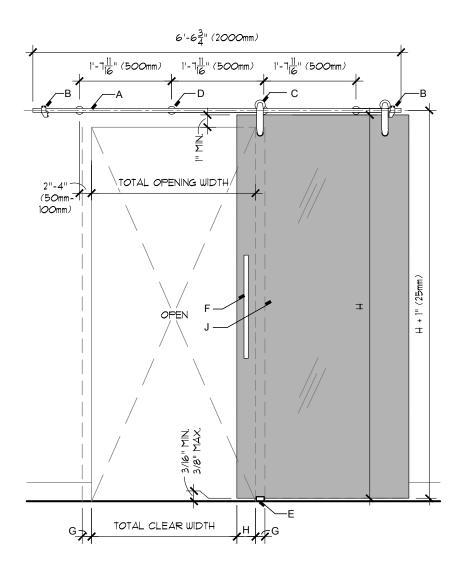
### **FLOOR MOUNT**





### AC5000-E

### Barn Door



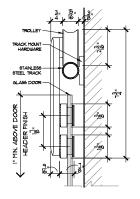
### **KEYNOTES:**

- A. Stainless steel track
- B. Door stop
- C. Trolley hardware
- D. Track mount hardware
- E. Floor guide
- F. Pull handle
- G. 2" side of door overlap at closed position
- H. 4" side of door overlap at open position
- J. Glass door

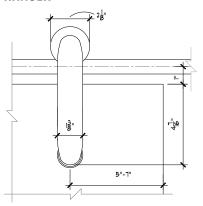
#### **NOTES:**

- 1. All measurements must be field verified by Architectural Concepts or by G.C.
- 2. Please follow care and handling instructions for doors and hardware.
- 3. AC will submit drawings for approval before ordering any material.
- 4. Layout and configuration can be customized to customer 's need.

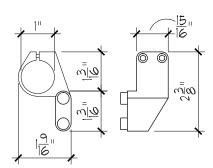
### **ELEVATION**




### **HANGER**



### **DOOR STOP**



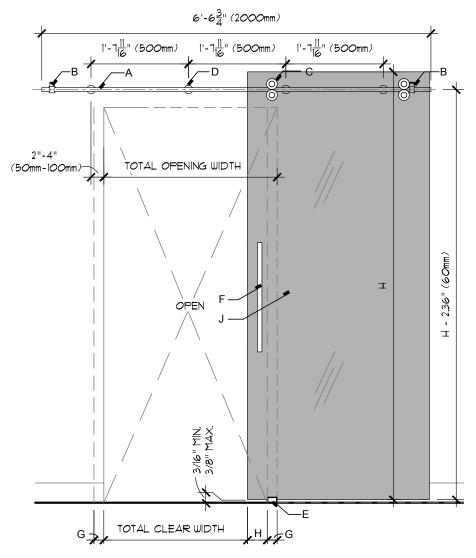
### **FLOOR MOUNT**





### AC5000-F

### Barn Door



- A. Stainless steel track 1. All measu
- B. Door stop

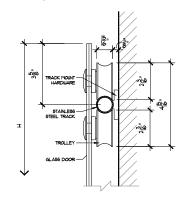
**KEYNOTES:** 

- C. Trolley hardware
- D. Track mount hardware
- E. Floor guide
- F. Pull handle
- G. 2" side of door overlap at closed position
- H. 4" side of door overlap at open position
- J. Glass door

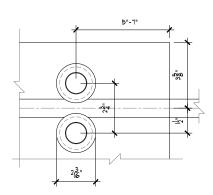
#### NOTES:

- 1. All measurements must be field verified by Architectural Concepts or by G.C.
- 2. Please follow care and handling instructions for doors and hardware.
- 3. AC will submit drawings for approval before ordering any material.
- 4. Layout and configuration can be customized to customer 's need.

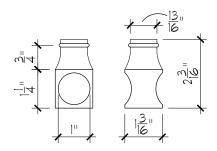
### **ELEVATION**



### **HANGER**



### **DOOR STOP**



### **FLOOR MOUNT**

